### **Toronto Camera Club Creative Competition Nº 1**

#### Welcome to the Results

#### THANKS TO:

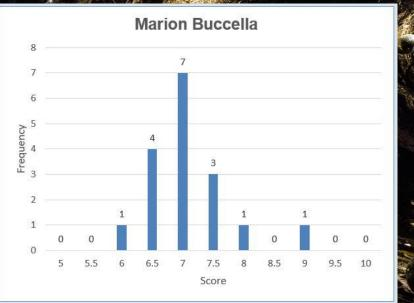
COMPETITION CHAIR: GARETH JONES TECHNICAL SUPPORT: CATALIN SANDU SUBMISSIONS/SCORING: GARETH JONES PRESENTATION: GARETH JONES CERTIFICATES/THANK YOU CARDS: DROR ORBACH IRESULTS POSTING: MATT FREPP

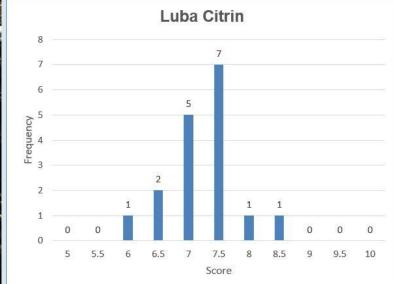
#### **Creative Competition Nº 1 Beginners: 17 Images from 5 Makers** Advanced: 57 Images from 16 Makers Masters: 41 Images from 13 Makers Grand Total: 115 Images from 34 Makers

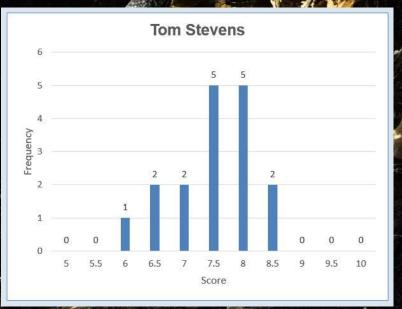
#### SCORING STATISTICS

J1: MARION BUCCELLA – LONDON CAMERA CLUB J2: LUBA CITRIN – RICHMOND HILL CC / TORONTO DIGITAL PHOTOGRAPHY CLUB J3: TOM STEPHENS – LATOW PHOTOGRAPHERS GUILD (BURLINGTON)

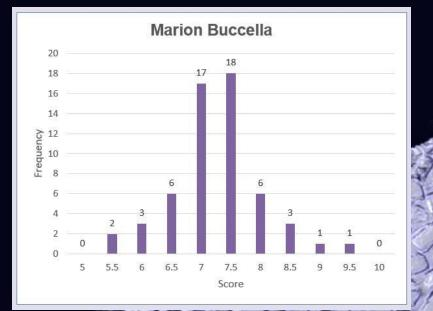
#### SCORING STATISTICS BEGINNERS



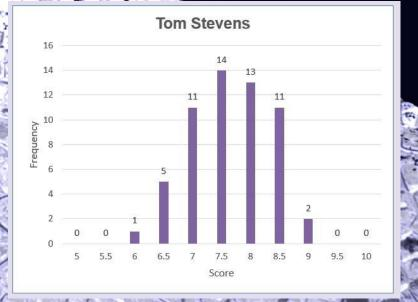




#### SCORING STATISTICS Advanced

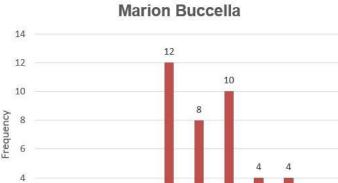




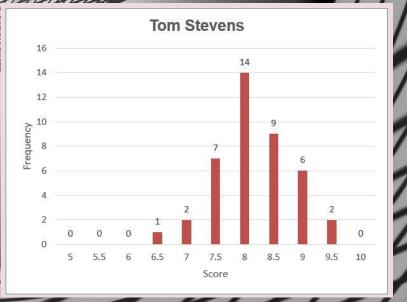


## CORINGSTATISTICS

MASTERS







8.5

9

9.5

10

8

7.5

Score

6.5

#### JUDGES' SCORING - STATISTICS

		Judges							Average	% Scores	% Scores
Category		J1 #1 Marion Buccella		J2 #2 Luba Citrin		J3 #3 Tom Stevens		Average Total Score	Score (all Judges)	≥9 (all Judges)	≤5.5 (all Judges)
	Total Points:	120.	5	12	23.0	12	75	123.7			
	Average Score	7.1		7.2		7.5		120.1	7.3		
	Percent of Average	97%		99%		103%		- 0			
	Scores 9 or more	1	6%	0	0%	0	0%			2%	
	Scores 5.5 or less	0	0%	0	0%	0	0%				0%
Category 2: Advanced	Total Points:	414.0	0	45	22.5	420	2.0	427.5			
	Average Score	7.3		432.5 7.6		436.0 <b>7.6</b>		427.5	7.5		
	Percent of Average	97%		101%		102%		-	7.5		
	Scores 9 or more	2 4%		3 5%		2 4%		-		4%	
	Scores 5.5 or less	2	4%	0	0%	0	0%	-		4 70	1%
		Ζ	4 70		078	0	078				1 70
Category 3: Masters											
	Total Points:	316.5		326		334.5		325.7			
	Average Score	7.7		8.0		8.2			7.9		
	Percent of Average	97%		100%		103%		_			
	Scores 9 or more	5	12%	8	20%	8	20%			17%	
	Scores 5.5 or less	0	0%	0	0%	0	0%				0%

### JUDGES'SCORING Statistics

		Variance Between the Three Judges								
Category		oer of score with		of scores with	of scores with	scores with	Percentage of scores with variance of			
		of ≥1.5		of ≥2.0	≥2	≥3.0	≥3			
Category 1:Beginners	17	2	12%	1	6%	0	0%			
Category 2: Advanced	57	11	19%	2	4%	0	0%			
Category 3: Masters	41	13	32%	8	20%	0	0%			
Category 4:	0	0	#DIV/0!	0	#DIV/0!	0	#DIV/0!			
Totals for all 4 categories	115	26	23%	11	10%	0	0%			

# Now it's Showtime... So sit back and enjoy the Show (There will be a short break midshow