

MONOCHROME DIGITAL 2

April 25th, 2022

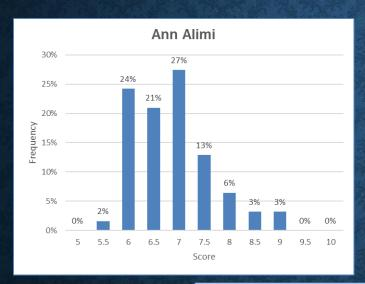
VOLUNTEERS

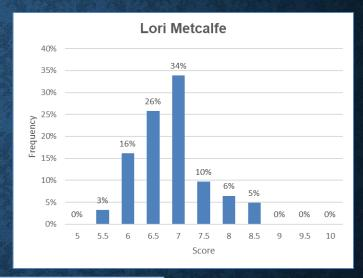
- Judges
 - Ann Alimi Toronto Digital Photography Club
 - Lori Metcalfe Mississauga Camera Club
 - Chris Goldsmith Photo Arts Club Newmarket
- Website (submissions, result posting)
 - David Hillock
 - Matt Frepp
- Online judging tool Catalin Sandu
- Award certificates and judge honoraria Dror Orbach
- Competition Chair
 - Dror Orbach in support of Douglas Wooster, who was unavailable during the competition timeframe

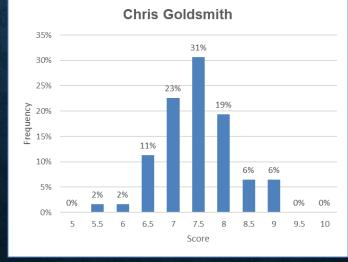
SUBMISSIONS

- A total of 142 images from 49 makers
 - Beginners 62 images from 22 makers
 - Advanced 41 images from 14 makers
 - Masters 39 images from 13 makers

SCORING STATISTICS: BEGINNERS



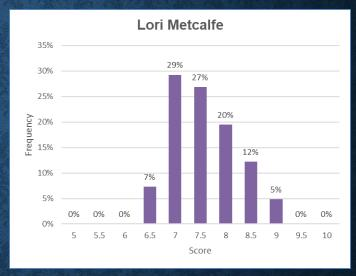


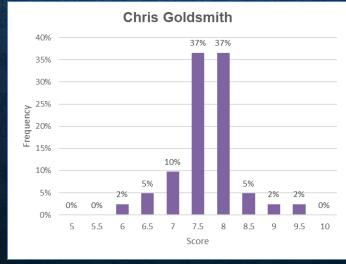


>=23.5 points to win an award

SCORING STATISTICS: ADVANCED

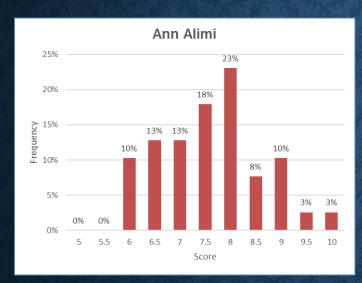


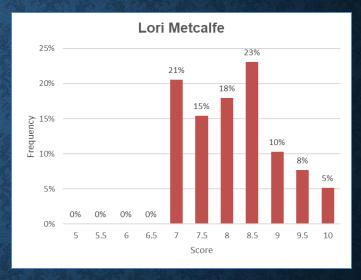


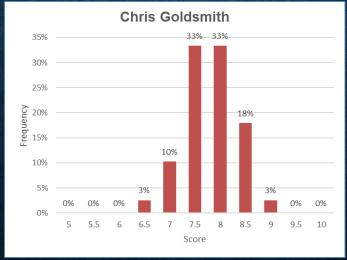


>=24.0 points to win an award

SCORING STATISTICS: MASTERS







>=26.0 points to win an award

JUDGE SCORING STATS 1/2

	Judges						Average		% Scores	% Scores
Category	J1 #1 Ann Alimi		J2 #2 Lori Metcalfe		J3 #3 Chris Goldsmith		Total Score	Score (all Judges)	≥9 (all Judges)	≤5.5 (all Judges)
Category 1:Beginners										
Total Points:	426.0		424.5		463.5		438.0			
Average Score	6.9		6.8		7.5			7.1		
Percent of Average	97%		97%		106%					
Scores 9 or more	2	3%	0	0%	4	6%			3%	
Scores 5.5 or less	1	2%	2	3%	1	2%				2%
Category 2: Advanced										
Total Points:	286.5		310.5		315.0		304.0			
Average Score	7.0	7.0		7.6		7.7		7.4		
Percent of Average	94%		102%		104%					
Scores 9 or more	1	2%	2	5%	2	5%			4%	
Scores 5.5 or less	1	2%	0	0%	0	0%				1%
									<u> </u>	
Category 3: Masters										
Total Points:	297		318		304.5		306.5			
Average Score	7.6		8.2		7.8			7.9		
Percent of Average	97%		104%		99%)	
Scores 9 or more	6	15%	9	23%	1	3%			14%	
Scores 5.5 or less	0	0%	0	0%	0	0%				0%

JUDGE SCORING STATS 2/2

		Variance Between the Three Judges								
				_		_	Number of	Percentage		
Category		lumber	of scores	e of scores			scores	of scores		
		of	with	with	with	with	with	with		
	E	Entries	variance	variance	variance	variance of	variance of	variance of		
			of ≥1.5	of ≥1.5	of ≥2.0	≥2	≥3.0	≥3		
Category 1:Beginners		62	23	37.1%	6	9.7%	0	0.0%		
Category 2: Advanced		41	13	31.7%	5	12.2%	0	0.0%		
Category 3: Masters		39	16	41.0%	6	15.4%	0	0.0%		
Category 4:		0	0	#DIV/0!	0	#DIV/0!	0	#DIV/0!		
Totals for all categories		142	52	36.6%	17	12.0%	0	0.0%		



BEST OF SHOW?



Gulnur Sener: Lines From Shapes



Bruce Kennedy: Trinity



Pat Zuest: Twisted

BEST OF SHOW



Bruce Kennedy: Trinity