#### Creative/Altered Reality Competition Nº 3

 $\bigcirc$ 

*Toronto Camera Club* 

Welcom e to The Results

# THANK YOU TO:

**COMPETITION CHAIR: GARETH JONES** SOFTWARE DESIGN & SUPPORT: CATALIN SANDU SUBMISSIONS/SCORING: GARETH JONES PRESENTATION: GARETH JONES Award Certificates/Thank You Cards: Dror Orbach WEBSITE DAVID HILLOCK TECHNICAL SUPPORT: MIKE FELLHAUER

#### Creative/Altered Reality Competition Nº 3

Beginners: 22 Images from 8 Makers Advanced: 12 Images from 5 Makers Masters: 31 Images from 11 Makers

Grand Total: 65 Images from 24 Makers

History Competition № 1: 87 Images from 34 Makers Competition № 2: 67 Images from 29 Makers

#### Introducing the Judges:

Chris and Valerie Hoffman – Founders of the Fusion Art Online Art Gallery, Santa Fe, New Mexico

Kyle Matuzewiski – Co-Director Bau-Xi Gallery, Toronto

Marta Skky - CEO Art Provocateur Gallery, Toronto

		Judges							Average	% Scores	
Category		J1 #1 Marta Skky		J2 #2 Kyle Matuezewiski		J3 #3 Hoffman		Average Total Score	Score (all Judges)	≥9 (all Judges)	≤5.5 (all Judges)
Category 1:											
	Total Points:	180.5		158.0		177.0		171.8			
	Average Score	8.2		7.2		8.0			7.8		
	Percent of Average	105%		92%		103%					
	Scores 9 or more	8	36%	0	0%	4	18%			18%	
	Scores 5.5 or less	0	0%	0	0%	0	0%				0%
Category 2:											
	Total Points:	108.0			5.0	102.0		98.7			
	Average Score	9.0		7.2 8.5				8.2			
	Percent of Average	109%		87%		103%				0.001	
	Scores 9 or more	9	75%	0	0%	5	42%			39%	00/
	Scores 5.5 or less	0	0%	0	0%	0	0%				0%
					-						
Category 3:											
acgory v.	Total Points:	276		24	1.5	263	5	260.3			
	Average Score	8.9		7.8		8.5		200.0	8.4		
	Percent of Average	106%		93%		101%					
	Scores 9 or more	21 68%		3	10%	14	45%			41%	
	Scores 5.5 or less	0	0%	0	0%	0	0%				0%
		-		-		-		-			

										W. L. S.	
	Judges							Average	% Scores	% Score	
Category		J1 #1 Marta Skky		J2 #2 Kyle Matuezewiski		J3 #3 Hoffman		Average Total Score	Score (all Judges)	≥9 (all Judges)	≤5.5 (all Judges)
Category 1:			-							L	
	Total Points:	180.5		15	8.0	177	.0	171.8			
	Average Score				7.2		0		7.8		
	Percent of Average	105%			2%	103					
Company and address large OF F	Scores 9 or more	8	36%	0	0%	4	18%			18%	
Score needed to place – 25.5	Scores 5.5 or less	•	0%	0	0%		0%				0%
Category 2:	Total Delivery	400.0		0	2.0	400		00.7			
	Total Points:	108.0			6.0			98.7			
	Average Score	9.0		7.2 87%		8.5			8.2		
	Percent of Average	109%	750/		1					200/	
Score needed to place – 26	Scores 9 or more Scores 5.5 or less	9	75% 0%	0	0% 0%	5	42% 0%			39%	0%
•	Scores 5.5 or less	U	0%	0	0%	U	0%				0%
Category 3:											
	Total Points:	276		24	241.5 263.5		5.5	260.3			
	Average Score	8.9		7.8		8.5			8.4		
	Percent of Average	106%			3%	101					
Containe adapte place 20 5	Scores 9 or more	21	68%	3	10%	14	45%			41%	
Score needed to place – 26.5	Scores 5.5 or less		0%		0%		0%				0%

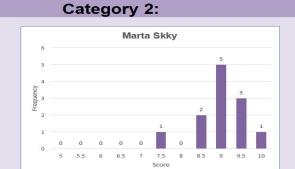
Variance Between the Three Jud							
		Number	Percentage	Number	Percentage	Number of	Percentage
Category	Number	of scores	of scores	of scores		scores	of scores
	of	with	with	with	with	with	with
	Entries	variance	variance of	variance	variance of	variance of	variance of
		of ≥1.5	≥1.5	of ≥2.0	≥2	≥3.0	≥3
Category 1:	22	13	59.1%	10	45.5%	1	4.5%
Category 2:	12	10	83.3%	9	75.0%	1	8.3%
Category 3:	31	25	80.6%	17	54.8%	1	3.2%
Category 4:	0	0	#DIV/0!	0	#DIV/0!	0	#DIV/0!
Totals for all 4 categories	65	48	73.8%	36	55.4%	3	4.6%

Variance Between the Three Judg							S
		Number	Percentage	Number	Percentage	Number of	Percentage
Category	Number	of scores	of scores	of scores		scores	of scores
	of	with	with	with	with	with	with
	Entries	variance	variance of	variance	variance of	variance of	variance of
		of ≥1.5	≥1.5	of ≥2.0	>2	≥3.0	≥3
Category 1:	22	13	59.1%	10	45.5%	1	4.5%
Category 2:	12	10	83.3%	9	75.0%	1	8.3%
Category 3:	31	25	80.6%	17	54.8%	1	3.2%
Category 4:	0	0	#DIV/0!	0	#DIV/0!	0	#DIV/0!
						1	
Totals for all 4 categories	65	48	73.8%	36	55.4%	3	4.6%









Frequency

0

0

0

3

Frequency

0

6

2

0

Frequency

0

0

0

1

3

5

0

0

Score

Score

Score

5.5

6

6.5

7.5

8.5

9

9.5

10

5.5

6.5

6

7

7.5

8

8.5

9

9.5

10

5.5

6

6.5

7

7.5

8

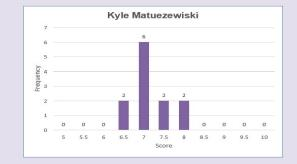
8.5

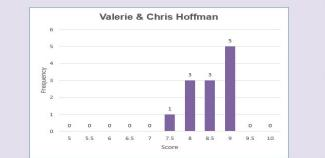
9

9.5

10

8





#### Category 3:

Frequency

0

12

Frequency

0

Frequency

0

10

12

2

5.5

6

6.5

7.5

8.5

8

9

9.5

10

5.5

6

6.5

7

8

7.5

8.5

9

9.5

10

5.5

6

6.5

7.5

8

8.5

9

9.5

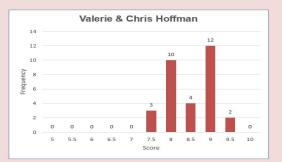
10

ore

Score







# Now it's Showtime... So, SIT BACK AND ENJOY THE SHOW!