
Creative/Altered Reality Competition Nº 2

Toronto Camera Club Welcome to the Results



THANK YOU TO:

- COMPETITION CHAIR: GARETH JONES
 - Software Design & Support: Catalin Sandu
 - SUBMISSIONS/SCORING & PRESENTATION: GARETH JONES
 - Award Certificates/Thank You Cards: Dror Orbach
 - WEBSITE: DAVID HILLOCK
- TECHNICAL SUPPORT: MIKE FELLHAUER
 - COFFEE/TEA VOLUNTEERS

Creative/Altered Reality Competition № 2 All: 29 Makers - 76 Images

Beginners: 10 Makers - 22 mages Advanced: 9 Makers - 26 mages Masters: 10 Makers - 28 Images

2024-2025 - 29 Makers - 76 Images 2023-2024 - 31 Makers - 82 Images 2022-2023 - 24 Makers - 67 Images 2021-2022 - 29 Makers - 75 Images

Introducing the Judges:

Glenn Bloodworth – RA Photo Club

Sheena Macintyre Wilkie – Langley Camera Club Gilles Vézina – Unaffiliated with any club at the moment



- Competition Rules Definitions
- All components of an image must have been captured with a camera (film or digital, including mobile phone cameras) by the entrant.
 - An image or any component of an image, whether digital or otherwise, may not have originated otherwise; for example, a digital file acquired by use of a scanner, a digital file created solely by way of software or a downloaded digital file cannot be used as a component of an image.
 - Similarly, graphic elements that are generated solely by software (e.g. words or letters, symbols, shapes etc.) cannot be used as a component of an image except where specifically required or allowed (e.g. title images in a series) or in audio-visual presentations and creative images so long as such graphic elements are incidental (e.g. titles).
 - Backgrounds, to be used in competitions that allow composite images, are allowed so long as they have been captured with a camera by the entrant and the entrant owns the copyright over such images.
 - Borders are permissible.



Awards' rules:

Minimum award threshold = 9.5%; Maximum threshold = 22% One Top & one Runner Up award – within the maximum award threshold;

 Honourable Mention awards presented to the other images scoring in the top 3 score levels – within the maximum award threshold;
Additional Honourable Mention awards presented until the minimum award level threshold is reached, if the previous step did not result in reaching this minimum.



Judges' Scoring Statistics

Judges' Scoring Statistics

Category		Judges							Average	% Scores	% Scores
		J1 #1		J2 #2		J3 #3		Average Total Score	Score (all Judges)	≥9 (all Judges)	≤5.5 (all Judges)
		Gilles Vézina		Sheena Macintyre Wilkie		Glenn Bloodworth					
Category 1:Beginners											
Score	Total Points:	160.0		2000	1.5	164		161.8			
	Average Score	7.3			.3	7.5			7.4		
to place	Percent of Average	99%		100%		101%					
-	Scores 9 or more	0	0%	0	0%	1	5%			2%	
<u> </u>	Scores 5.5 or less	0	0%	1	5%	0	0%				2%
Category 2: Advanced											
C	Total Points:	187.5		197.0		201.5		195.3			
Score	Average Score 7.2			7.6		7.8			7.5		
to place	Percent of Average 96%			101%		103%					
	Scores 9 or more	1	4%	1	4%	0	0%			3%	
- 24	Scores 5.5 or less	0	0%	2	8%	0	0%				3%
								-			
Category 3: M	asters										
	Total Points:	204		219.5		216		213.2			
Score to	Average Score	7.3		7.8		7.7			7.6		
	Percent of Average			103%		101%					
place –	Scores 9 or more	0	0%	4	14%	0	0%			5%	
24.5	Scores 5.5 or less	0	0%	0	0%	0	0%				0%

Judges' Scoring Statistics

	Variance Between the Three Judges									
		Number	Percentage	Number	Percentage	Number of	Percentage			
Category		of scores	of scores	of scores	of scores	scores	of scores			
outogoly	of	with	with	with	with	with	with			
	Entries	variance	variance of	variance	variance of	variance of	variance of			
		of ≥1.5	≥1.5	of ≥2.0	≥2	≥3.0	≥3			
Category 1:Beginners	22	0	0.0%	0	0.0%	0	0.0%			
Category 2: Advanced	26	8	30.8%	3	11.5%	0	0.0%			
	·.									
Category 3: Masters	28	14	50.0%	7	25.0%	1	3.6%			
Totals for all categories	76	22	28.9%	10	13.2%	1	1.3%			

Category 1: Beginners

Score

Score

5

5.5

6.5

7

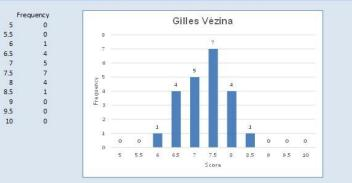
7.5

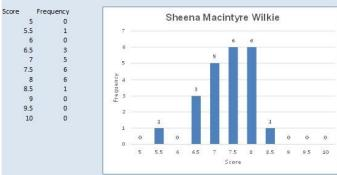
8.5

9

9.5

10





Category 2: Advanced

dges' Scoring Statistic

5.5

6

6.5

7.5

8

8.5

9

9.5

10

5

5.5

6.5

7

7.5

8

8.5

9

9.5

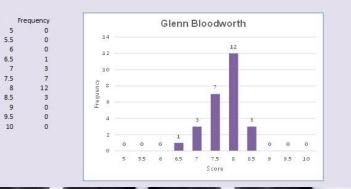
10

Score

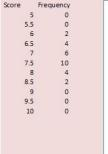
Score

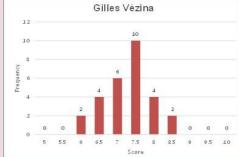






Category 3: Masters





Frequency

0

0

0

1

3

10

11

3

0

0

0

Score

5

5.5

6

6.5

7

7.5

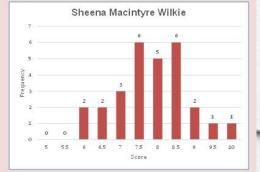
8

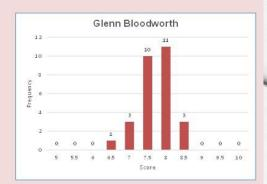
8.5

9

9.5

10





- Time for the Show!
- Ladies and Gentlemen:
- The Creative/Altered Reality Competition Images!

