

PRINTS-2 MONO

March 5th, 2025

JUDGES & VOLUNTEERS

Judges

- Mark Girard Richmond Hill Camera Club
- Jonathan Ward Toronto Digital Photography Club
- John Allman Toronto Digital Photography Club

Print Sorting & Handling

• Felix Rivero, Linda Rosen, Bill Reith & Deanna Weiss (quest)

Scoring

· Chris Gill

Website (submissions, result posting)

• David Hillock & Matt Frepp

Awards

• Dror Orbach

Tech and Auditorium Support

• Mike Fellhauer

SUBMISSIONS

Beginers

• 11 images from 6 makers

Advanced

• 19 images from 7 makers

Masters

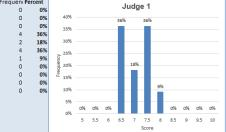
24 images from 9 makers

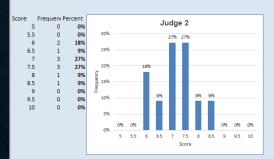
JUDGE SCORING STATS

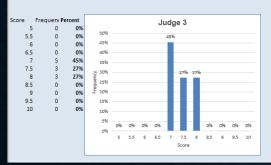
| | Judges | | | | | | Average | Average | % Scores | % Scores |
|----------------------|------------------|-------|---------------|-------|-------------|-------|---------------------------|--------------------------|-----------------------|-------------------------|
| Category | J1# | | J2# | | J3 # | | Average Total Score | Score (all Judges) | ≥9 (all Judges) | ≤5.5 (all Judges) |
| | John Allman | | Jonathan Ward | | Mark Girard | | | | | |
| Category 1:Beginner | | | | | | | | | | |
| Total Points: | 78.0 | 78.0 | | 78.5 | | 81.5 | | | | |
| Average Score | | | | 7.1 | | 7.4 | | 7.2 | | |
| Percent of Average | | | | 99% | | 103% | | | | |
| Scores 9 or more | | | | 0 0% | | 0 0% | | | 0% | |
| Scores 5.5 or less | 0 | 0% | 0 | 0% | 0 | 0% | | | 0,0 | 0% |
| 333100 3.0 31 1000 | , and the second | 0.0 | | 0,0 | | 0,0 | | | | 0,0 |
| | | | | | | | | | | |
| | | | | | | | | | | |
| Category 2: Advanced | | | | | | | 144.5 | | | |
| Total Points: | | 143.5 | | 145.0 | | 145.0 | | | | |
| Average Score | | 7.6 | | 7.6 | | 7.6 | | 7.6 | | |
| Percent of Average | 99% | 99% | | 100% | | 100% | | | | |
| Scores 9 or more | | 0% | 2 | 11% | 0 | 0% | | | 4% | |
| Scores 5.5 or less | 0 | 0% | 0 | 0% | 0 | 0% | | | | 0% |
| | | | | | | | | | | |
| | | | | | | | | | | |
| | | | | | | | | | | |
| Category 3: Masters | | | | | | | | | | |
| Total Points: | 180.5 | 180.5 | | 185.5 | | 179.5 | | | | |
| Average Score | 7.5 | 7.5 | | 7.7 | | 7.5 | | 7.6 | | |
| Percent of Average | | 99% | | 102% | | 99% | | | | |
| Scores 9 or more | | 8% | 1 | 4% | 0 | 0% | | | 4% | |
| Scores 5.5 or less | 0 | 0% | 0 | 0% | 0 | 0% | | | | 0% |
| | | | | | | | | | | |
| | | | | | | | | | | |
| | | | | | | | | | | |
| | | | | | | _ | | | | _ |

SCORING HISTOGRAMS

Category 1: Beginner Score Frequent Percent Judge 1 5.5 0 0% 40% 30% 30%



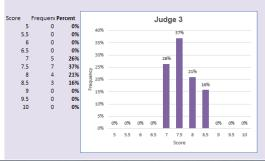




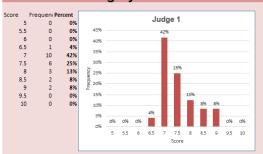
Category 2: Advanced







Category 3: Masters







LET'S GET ON WITH THE IMAGES

BEGINNER

ADVANCED

MASTERS

HONOURABLE MENTION

RUNNER-UP

TOP

BEST IN SHOW

COFFEE BREAK

